# Hardy Managed Portfolio Balanced Income

as at 31 March 2025

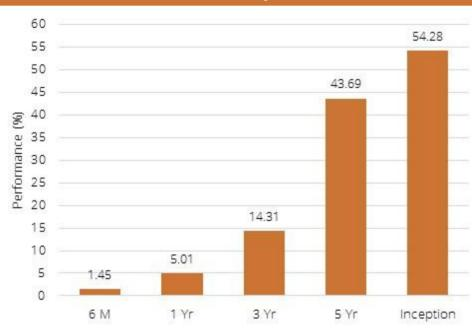


### **About the Hardy Managed Portfolios**

The investment objective is to grow the capital value of the The Casterbridge Balanced Income Strategy is a diversified portfolio whilst providing an income. The Casterbridge Balanced Income Strategy may be suitable for an investor with a time horizon of more than 5 years, and a medium tolerance for risk.

portfolio, the largest asset allocation being to domestic and international equities as well as fixed income. There is an allocation to "alternative investments" such as commercial property, private equity, commodities and absolute return strategies.

## Hardy Balanced Income Performance



5 Yr Annualised Performance	7.52%
5 Yr Annualised Volatility	6.33%
Portfolio Yield	4.34%

**Direct Custody** 

# **Platform Availability**



















#### **Performance Information**

This factsheet illustrates the holdings and performance returns for our Hardy Performance Reporting Models which we deem to be the most accurate representation of our investment decisions. The funds held and in turn, the performance, on specific platforms may vary due to fund and share class availability. Please contact us should you require more information. The performance figures, accurate as at 8th April 2025, are calculated using Morningstar Direct and provided for illustrative purposes only and should not be viewed as the performance of a specific client account. All performance figures on this factsheet assume income is reinvested and are shown net of underlying fund charges. The methodology of calculating underlying costs of investments varies between fund houses making coherent reporting prohibitive. Casterbridge Wealth's management fees and any charges and fees applied by the platform and Professional Advisers will be charged in addition. Deduction of these fees would have reduced the performance shown. Both the Yield and Ongoing Charges Figure (OCF) for each strategy are calculated on a periodic basis using a weighted average of the latest Morningstar data available for the underlying investments as at the date of the factsheet.

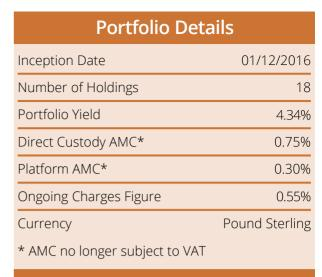
Source: Casterbridge Wealth, Morningstar Direct. Portfolio performance calculated based on Net Asset Value.

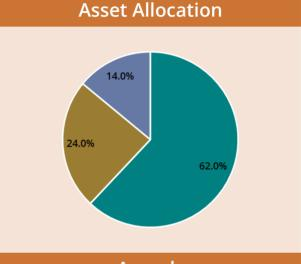
### Hardy Balanced Income on the Risk Scale



### Hardy Balanced Income Portfolio Positioning

Equity	62.0%
Schroder UK-Listed Equity Inc MxmsrZ£Inc	8.0%
Schroder US Eq Inc Mxmsr Fund Z Inc £	8.0%
BNY Mellon Global Income Inst W Inc	7.0%
Cohen & Steers Dvrs RI Assts F Inc GBP	7.0%
JPM Emerging Markets Income C Net Inc	6.0%
CT US Equity Income L Inc GBP	6.0%
WS Gresham House UK Mlt Cap Inc C £ Inc	5.0%
BlackRock Continental Eurp Inc D Inc	4.0%
L&G UK 100 Index I Inc	4.0%
Jupiter Asian Income I GBP Inc	4.0%
TM Redwheel UK Eq Inc S Inc	3.0%
Fixed Income	24.0%
AXA Global Short Duration Bond Z Inc	6.0%
Man GLG Sterling Corp Bd Profl Inc D	6.0%
Vanguard U.S. Govt Bd Idx £ Dist	4.0%
Royal London Short Duration Gilts Z Inc	4.0%
Fidelity Index UK Gilt S GBP Inc	4.0%
Alternatives	14.0%
Aegon Absolute Return Bond GBP B Inc	7.0%
VT RM Alternative Income Class F GBP Income	7.0%







# **Important Information**

The Portfolio Positioning above reflects the asset allocation new investors would receive but may not equal 100% due to rounding. Existing investors' portfolios may drift subject to market movements in between rebalances. The periodic rebalances resets the portfolio position for all investors.

The value of investments, and income from them, can go down as well as up and may be affected by exchange rate variations. You may not recover what you invest. This document has been prepared for information purposes only and does not constitute advice or a personal recommendation, nor does it constitute an invitation to purchase units or shares. It does not purport to be a complete description of our investment policy, the financial markets or any securities referred to in the material, and should be read in conjunction with 'Our Services and Business Terms', copies of which are available upon request. Investments or investment services referred to may not be suitable for all recipients, as the suitability of a particular strategy will depend on an investor's individual circumstances and objectives.

Casterbridge Wealth Investments is a trading style of Casterbridge Wealth Ltd which is authorised and regulated by the Financial Conduct Authority. FCA Number: 727583.